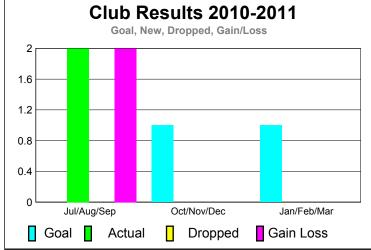
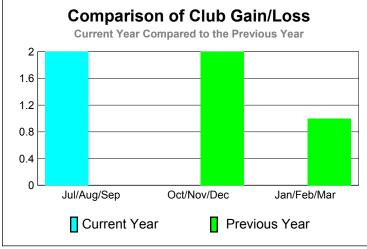
2010-2011 GMT Reports for District (or Undistricted) District 108 LA




Clarks

	2010-2011				2009-2010
Month	New Club <u>Goal</u>	Actual New <u>Clubs</u>	Actual Dropped <u>Clubs</u>	Gain/ Loss of <u>Clubs</u>	Gain/ Loss of <u>Clubs</u>
Jul/Aug/Sep	0	2	0	2	0
Oct/Nov/Dec	1	0	0	0	2
Jan/Feb/Mar	1	0	0	0	1
Totals	2	2	0	2	3

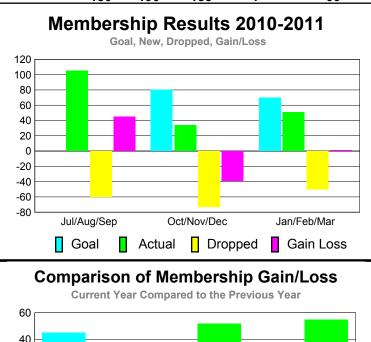


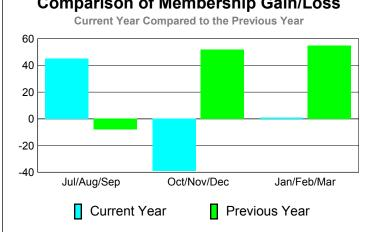


YTD Status Quo Clubs 2010-2011



Membership Results <u>Membership</u> 2010-2011 2009-2010 Actual Gain/ Net **Actual** Gain/ Memb New Dropped Loss of Loss of Month **Memb** Goal Memb Memb Memb Jul/Aug/Sep 105 45 -8 0 -60 Oct/Nov/Dec 52 80 34 -73 -39 Jan/Feb/Mar 70 51 -50 55 Totals 99 150 190 -183





Gender Comparison 2010-2011

